







Above: the Pin Wine supports are fixed in tiered pairs, each pair carrying up to 3 bottles. This solution allows the secure and flexible arrangement of several bottles.




On the right: the highly flexible and innovative combination of the Pin Wine brackets creates "made-to-measure" arrangements, using both standard, small and even "magnum" bottles.


On the far right: thanks to its versatility, Pin Wine can also be used to create bespoke arrangements to integrate into kitchen units.













Pin Wine can also be fitted with an optional information label, onto which wine description and characteristics can be inscribed.

The label perfectly integrates with the display storage system.





6

Pin Wine Wine bottles display storage system

SDOBPXXK = Aluminium finish **SDOBPXXT** = Titanium finish

PACKING: boxes 12 pcs

- 1) Anchor bolt
- 2) Gasket
- 3) Bracket
- 4) Connecting item
- 5) Cap

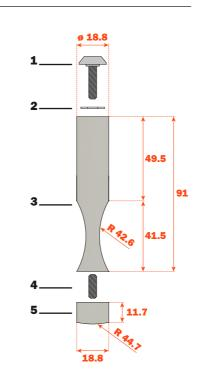
SDOB3LU300P = Aluminium finish

SD0B3LU300T = Titanium finish

PACKING: boxes 16 pcs 6) Profile length: 3 metres

The profiles can be surface-mounted or recessed into wall systems. Screws for the profile fixing to be ordered separately. Please see page 27.

Maximum weight carried by one pair of Pin Wine: 3,5 kg.







ACCESSORIES

Wine bottles display storage system

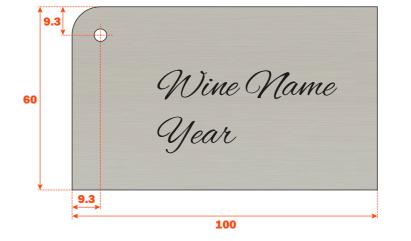
SD0B4XXK = Aluminium finish **SD0B4XXT** = Titanium finish

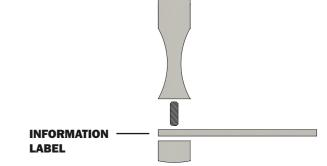
PACKING: boxes 12 pcs

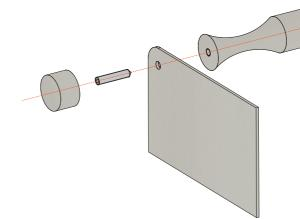
Information label onto which wine description and characteristics can be inscribed.

- Dimensions: 100x60 mm





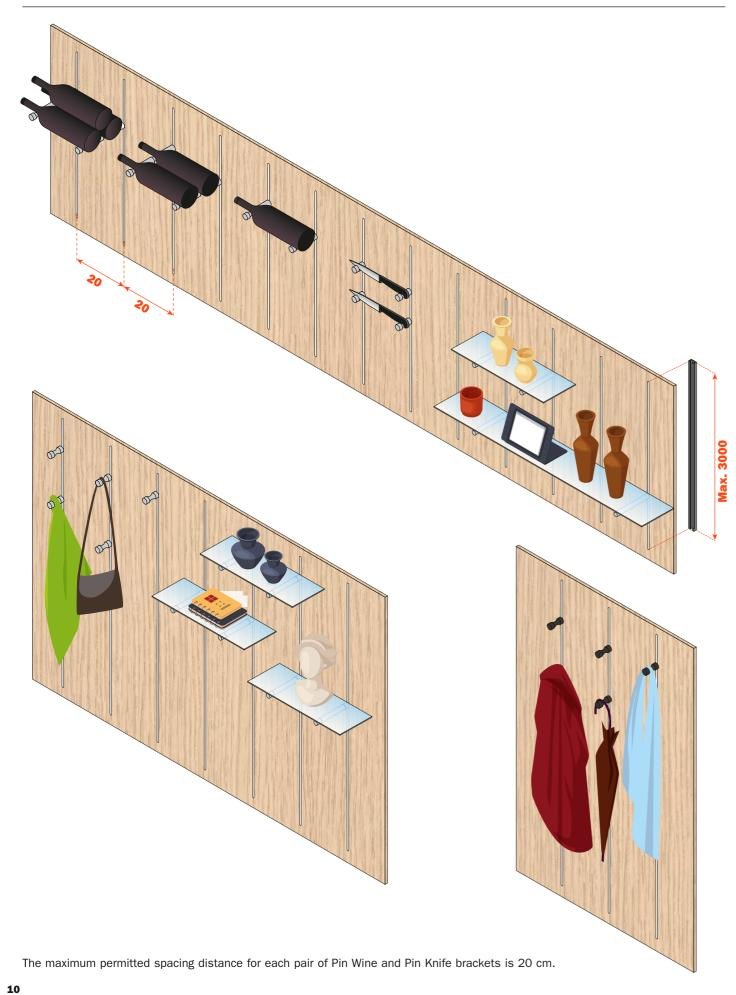


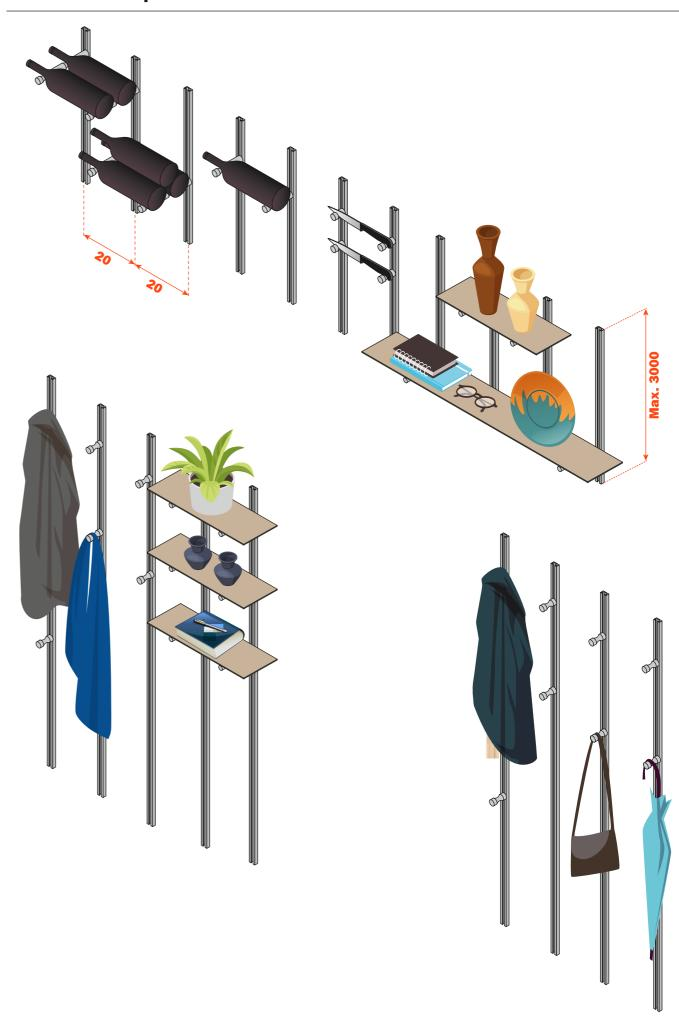




8

Wood panelling with recessed profiles



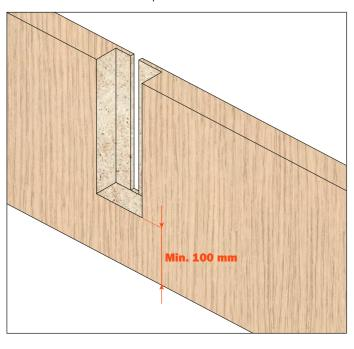


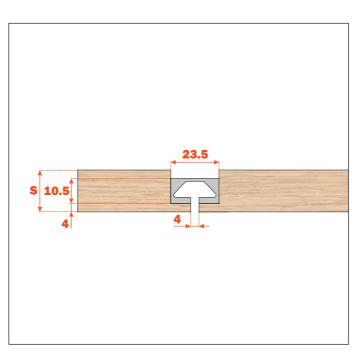
TECHNICAL INFORMATION

Wood panelling with recessed profiles

When machining the wood panelling, leave 100 mm from the top and from the bottom of the panel.

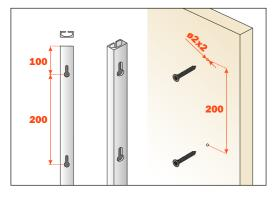
Dimensions for machining the wood panelling.

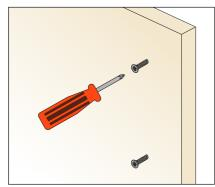


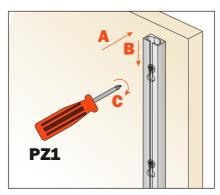


Surface-mounted profiles

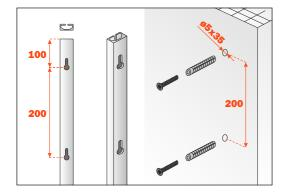
Drilling the wood panel to fix the surface-mounted profile.

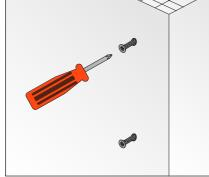


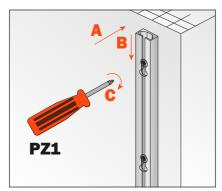




Drilling the wall to fix the surface-mounted profile.







SCREWS PACKING

SV073X205MP: screws for profile with aluminium finish (240 screws for wood panel, 240 screws with wall plugs) screws for profile with titanium finish (240 screws for wood panel, 240 screws with wall plugs)