



Hinge Air 105° Soft-Close Nickel

Part Number: SCEL6XE9XXV

Salice Air Hinge, Soft-Close

An award winning and innovative new hinge for contemporary cabinetry and case goods.

<div>
</div>

Adjustment Type	6-Way Adjustable
Angle	105
Closing Type	Soft-Close
Door Type	Special Applications
Finish	Nickel
Hinge Door Drilling Distance	4 to 6mm
Hinge Door Thickness	18 to 38mm (3/4" to 1-1/2")
Hinge Type	Pivot Hinge
Mounting Type	Mortice

Product Description

Salice Air hinges are an innovative new hinge for contemporary cabinetry and case goods. Their extremely slim profile is compact yet highly functional. They are fitted to the top and bottom panel of the cabinet providing for truly concealed hinge experience. With a need for only 2 hinges on even tall, heavy or thick doors, you can simplify your designs.

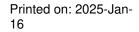
For most people today, the kitchen is the main entertaining area. While functionality is necessary, beauty has become just as important. The multi-award-winning Air hinge by Salice blends a sleek, compact design with exceptional technological advances. Fully adjustable in three directions and featuring soft-closing and push-open functions, Air is an extremely versatile and elegant product in the Salice lineup. Available in both a nickel-plated finish and the impressive titanium finish, the right Air hinge is available for your project.

Product Advantages

- Small Profile
- True Concealed Hinge
- Full Functionality
- Unparalleled Strength

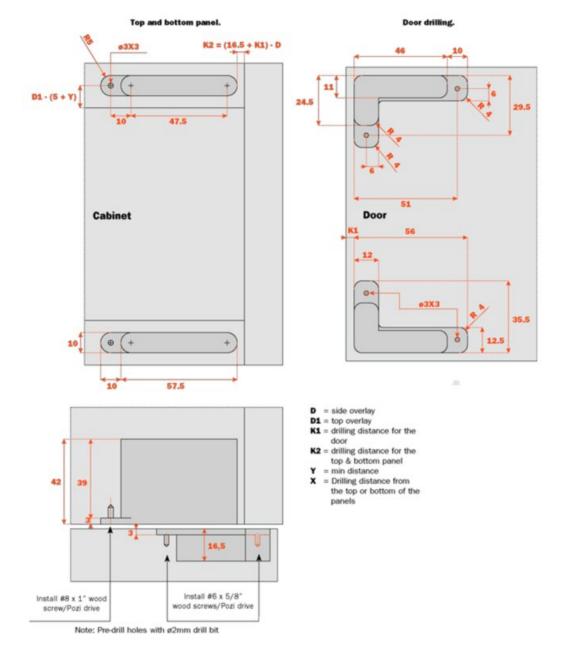
Included Products

Salice Air Hinges are sold in a pair (left/right versions) to mount one door. Pozi drive fixing screws - 2x #8x1" and 2x #6x5/8" are also included.





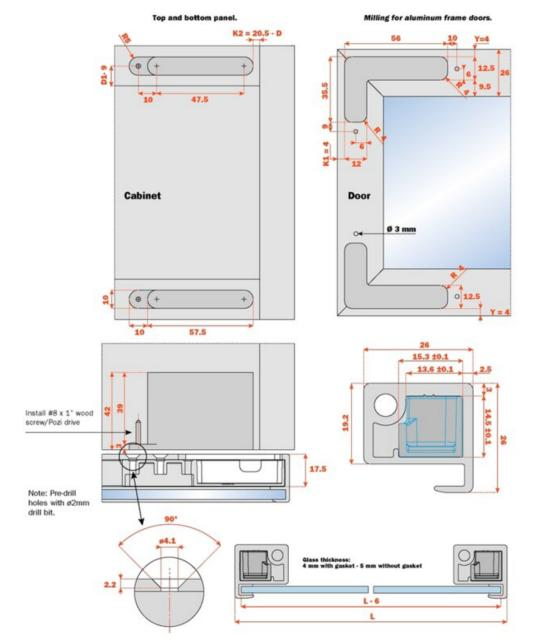
Technical Documents



View this product online at https://marathonhardware.com/pd/SCEL6XE9XXV



Technical Documents



View this product online at https://marathonhardware.com/pd/SCEL6XE9XXV



Technical Documents Air SALICE

View this product online at https://marathonhardware.com/pd/SCEL6XE9XXV