Printed on: 2025-Jan-14





Laundry Hamper 400mm 1x48L White

Part Number: 04-LHW400-48S-W

M-Series Bottom-Mount Laundry Hamper, 1x48L, 15 inch, White

The bottom mount pullout laundry hamper offers flexibility and customization in two forms. Choose between one or two 35L baskets or a single 48L basket.

Depth	477 mm (18-3/4 in)
Height	545 mm (21-1/2 in)
Load Capacity	10 kg (22 lbs)
Suggested for Cabinet (Door) Width	15 in
Volume	48L
Width	340 mm (13-3/8 in)

Product Description

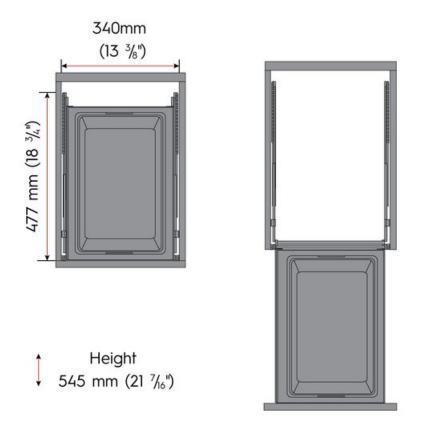
M-Series bottom-mount laundry hampers offer an attractive, full-extension pullout for convenient laundry storage. Available for 12", 15", and 18" door widths, M-series bottom-mount laundry hampers can be used with full height base cabinets or base cabinets with a top drawer. Featuring large storage bins with breathable designs and integrated handles, this laundry storage solution is perfect for reducing the hassle often associated with laundry day.

Product Advantages

- Tailored for slab or shaker style doors with a nominal size of 12", 15" or 18"
- 6-way adjustable door bracket
- Can be installed on a full height door base cabinet or top-drawer base cabinet
- Easily removable baskets with breathable design and integrated handles
- Two baskets sizes: 35L or 48L
- · Full size positioning template included
- Load capacity: 10 kg (22 lbs)




Technical Documents



View this product online at https://marathonhardware.com/pd/04-LHW400-48S-W



Technical Documents





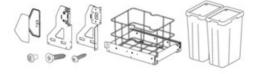
Product Features

M-Series bottom-mount laundry hampers offer an attractive, full-extension pullout for convenient laundry storage. Available for 12", 15", and 18" door widths, M-series bottom-mount laundry hampers can be used with full height base cabinets or base cabinets with a top drawer. Featuring large storage bins with breathable designs and integrated handles, this laundry storage solution is perfect for reducing the hassle often associated with laundry day.

- Tailored for slab or shaker style doors with a nominal size of 12", 15" or 18"
- 6-way adjustable door bracket
- Can be installed on a full height door base cabinet or top-drawer base cabinet
- Easily removable baskets with breathable design and integrated handles
- and integrated handles
 Two baskets sizes: 35L or 48L
- Full size positioning template included
- Load capacity: 10 kg (22 lbs)

What's In the Box - Bottom-mounted (041-LHW)

- Bin
- Tray
- Screws
- RailsRunners
- Brackets



D1	C-LILWC-		W - H - B
Part #	Cabinet Width	Capacity	WxHxDmm
04-LHW300-35S-W	300mm (12")	35L	248 x 570 x 477
04-LHW400-48S-W	400mm (15 ¾")	48L	340 x 545 x 477

800.840.1228 / MARATHONHARDWARE.COM

View this product online at https://marathonhardware.com/pd/04-LHW400-48S-W



Technical Documents



View this product online at https://marathonhardware.com/pd/04-LHW400-48S-W