

Legacy Prima Glass Drawer System 500mm Silk White

Part Number: 105-HG88-SW500

DTC Legacy Prima Drawer System 500mm Length, 88mm Height, Silk White

Legacy Prima is a slim box drawer system featuring premium materials, technology and design. Synchronized soft-close slide with 40kg load capacity.

	Closing Type	Soft-Close
	Colour	Silk White
	Drawer Side Height	88 mm
	Drawer System	Legacy Prima
	Drawer Type	Standard Drawer
	Length	500mm (20in)
	Load Capacity	40kg (88lbs)
	Material	Premium Metal
	Slide Extension Type	Full Extension
	Slide Type	Synchronized
_		

Product Description

Legacy Prima is the new name for our existing high-quality drawer system. Available with dozens of options to fully customize your project and fit it to the exact specifications and needs of your client. Seven lengths and four available heights, including sleek and stylish glass options on two of the heights, give you the option to create a high end space designed for your client's lifestyle.

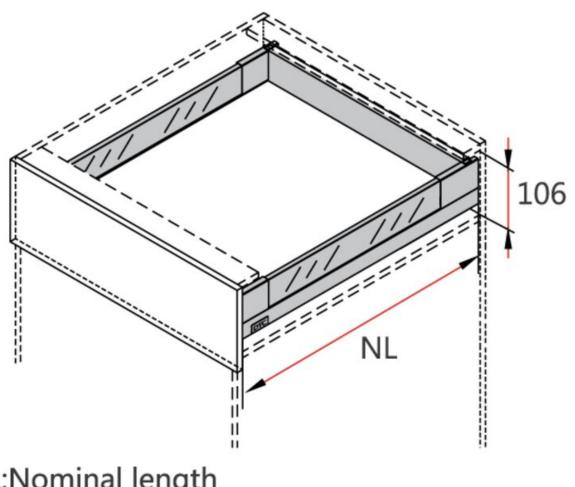
Product Advantages

- · Maximize internal storage and usable space
- · Convey contemporary style and design
- · Synchronized soft-close slides for ultra smooth and silent motion
- High dynamic load capacity of 40 kg (88 lbs)
- · Range of colours that match and compliment today's modern looks
- 3 heights, 7 lengths and a complete range of accessories in glass and metal
- Tool-free assembly and installation
- No extra machining required on bottom panel

Important Information

Legacy Glass Drawer Kits do NOT include the decorative glass side inserts. **Glass Sides MUST be ordered separately as indicated in the required products.** Our catalogue previously indicated these would be included which was changed to better protect the glass during packaging and shipping.





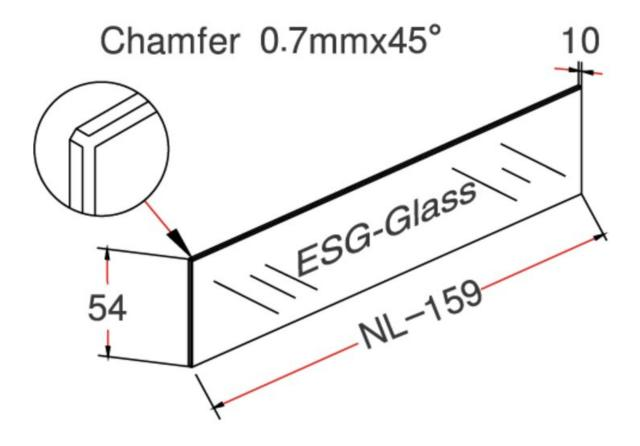
NL:Nominal length



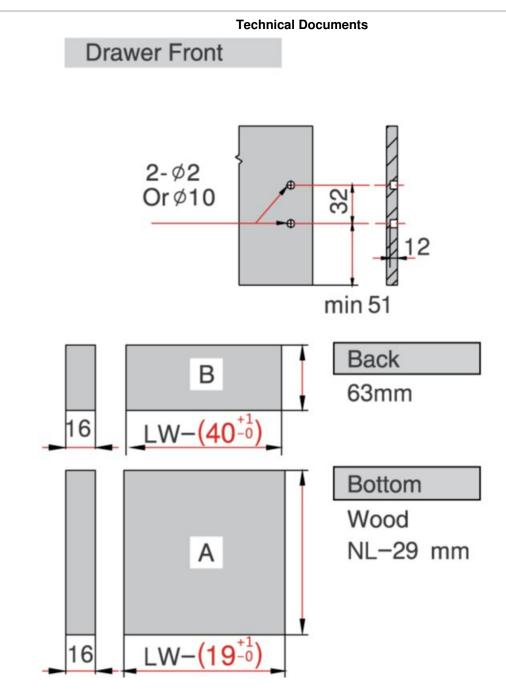
Printed on: 2025-Feb-11

Technical Documents

10mm Glass-boxside

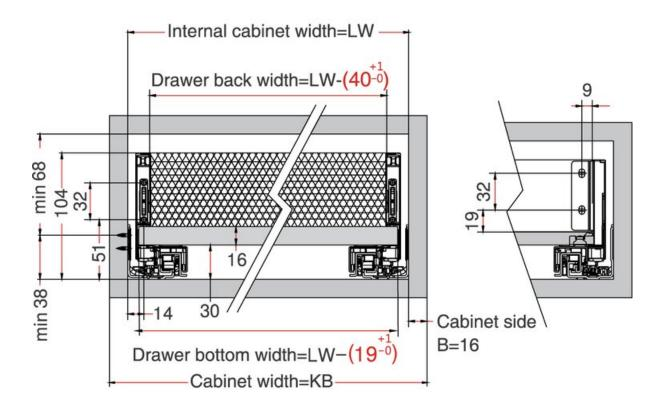








LW=Internal Cabinet Width





Cabinet edge 9 - 9 32 NL 000 000 000 DTC 270 L 000 270 000 0 160 000 000 000 000 000 DTC 000 300 L 300 ė ē DTC 000 350 L 000 000 000 000 000 350 0 φ 192 -DTC 400 L 000 000 000 000 000 400 000 ¢ 0 000 000 000 000 000 450 150 L 000 é ė 000 000 000 000 000 000 500 500 L é Ó 000 000 000 550 000 000 000 000 DTC 550 L φ ¢ 0 67 128 37 224 256 320

Technical Documents



NL=Nominal Slide Length LT=Internal Cabinet Depth LT=NL+3

