

**DTC** LEGACY ENDURA

Technical Specifications & Assembly

#### Internal Drawer Kit, 88mm Height

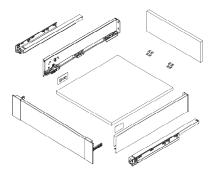


#### Product Features

- Modern Straight Slim box drawer system
- Silent system guarantees quiet, smooth run
- Dynamic load capacity: 40kg (88lbs)
- Concealed slide with full extension
- Tool free assembly and removal of drawer
- 2 Directional Adjustment

Standard Drawer Kit (packaged as a complete set)

- One pair of Full Extension Soft-Close Slides
- One pair of Endura Drawer Sides
- One set of inner cover caps
- One set of support brackets for bottom panel



## Internal Drawer Kit Ordering Guide

Length (mm)	Length (Inch)	Matte Grey	Silk White
270mm	11″	105-MS88-GM270	105-MS88-SW270
300mm	12″	105-MS88-GM300	105-MS88-SW300
350mm	14″	105-MS88-GM350	105-MS88-SW350
400mm	16″	105-MS88-GM400	105-MS88-SW400
450mm	18″	105-MS88-GM450	105-MS88-SW450
500mm	20″	105-MS88-GM500	105-MS88-SW500
550mm	22″	105-MS88-GM550	105-MS88-SW550
350mm 400mm 450mm 500mm	14" 16" 18" 20"	105-MS88-GM350 105-MS88-GM400 105-MS88-GM450 105-MS88-GM500	105-MS88-SW350 105-MS88-SW400 105-MS88-SW450 105-MS88-SW500

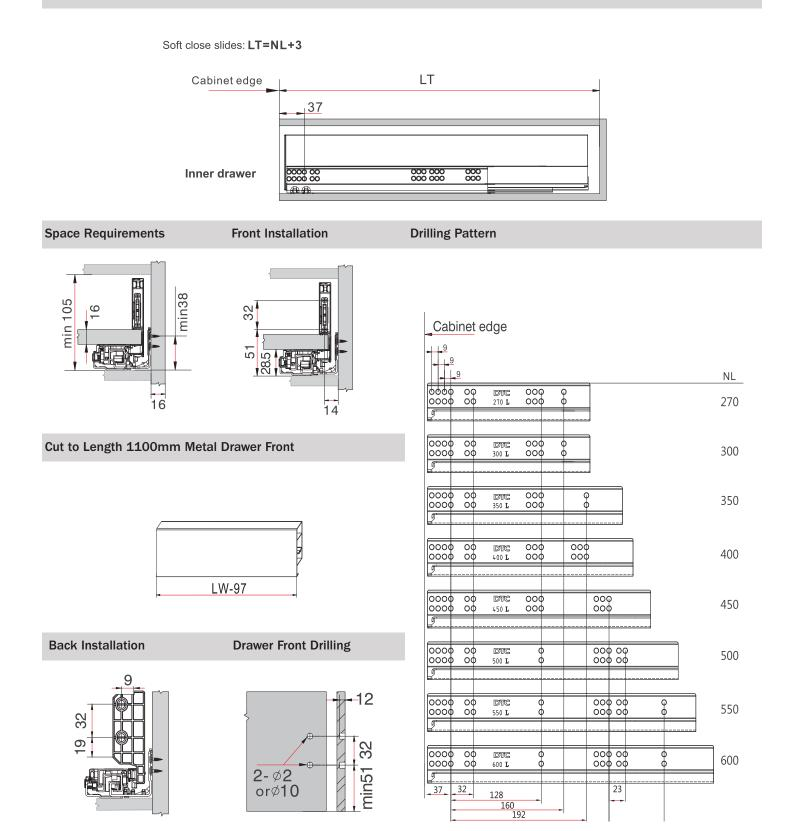
### Additional Parts (Required)

Description	Part#
Front Fixing Plastic Bracket 88mm Height "Grey" for Inner Drawer	105-HE11012-GM
Front Fixing Plastic Bracket 88mm Height "White" for Inner Drawer	105-HE11012-SW
Internal Metal Drawer Front Panel 1100mm "Matte Grey"	105-HT10022-GM
Internal Metal Drawer Front Panel 1100mm "Silk White"	105-HT10022-GM



LEGACY ENDURA Technical Specifications & Assembly


#### Installation Dimensions Inner Drawer





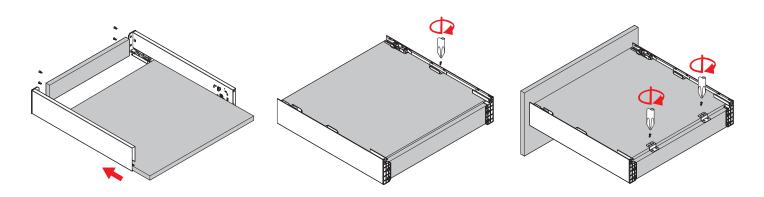
# LEGACY ENDURA Technical Specifications & Assembly

#### **Back & Bottom Dimensions**

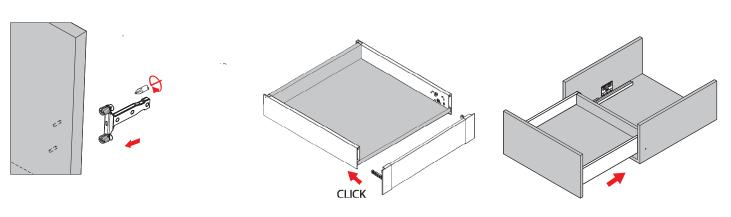


Bottom & Back Assembly

Front Bracket Assembly



#### **Drawer Front Assembly**



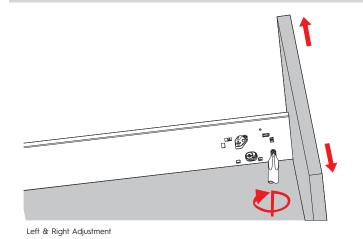
Fixing-Brackets Assembly

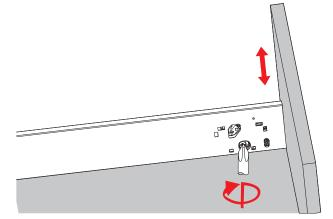
Slide Into the cabinet



## LEGACY ENDURA Technical Specifications & Assembly

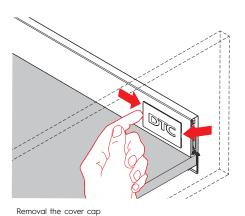
#### Adjustment

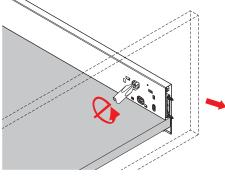




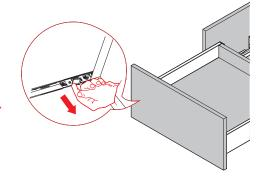
Up & Down Adjustment

#### Removal





Turn screw driver to release the drawer front



Press the locking device under the drawer box and pull out the drawer

#### **Internal Drawer Front Assembly**

